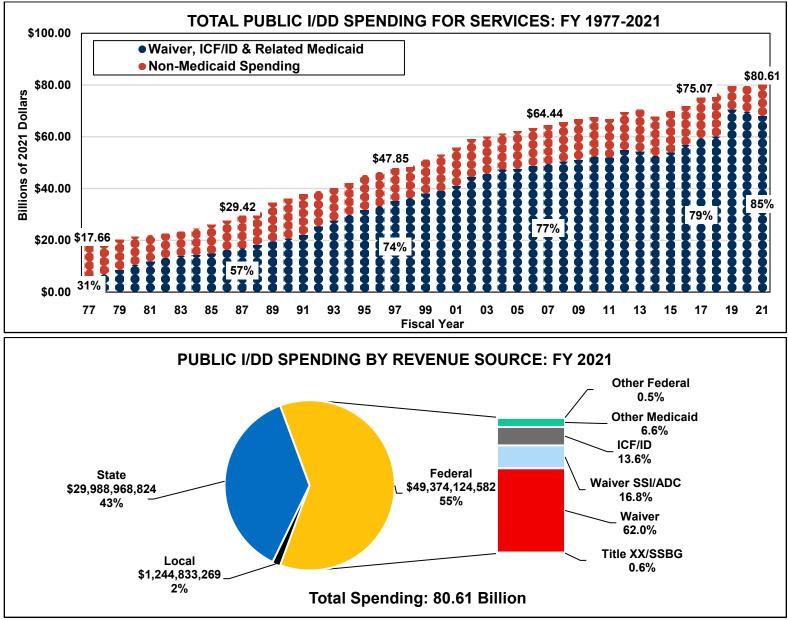
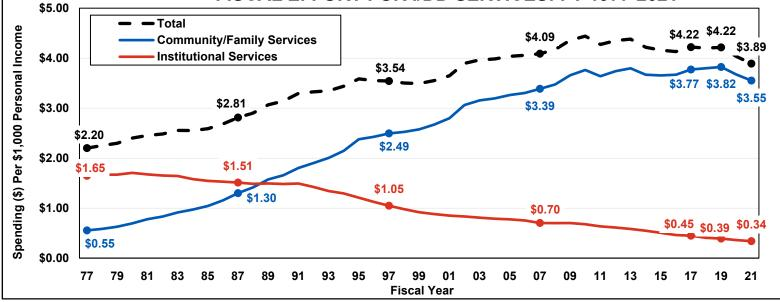
United States

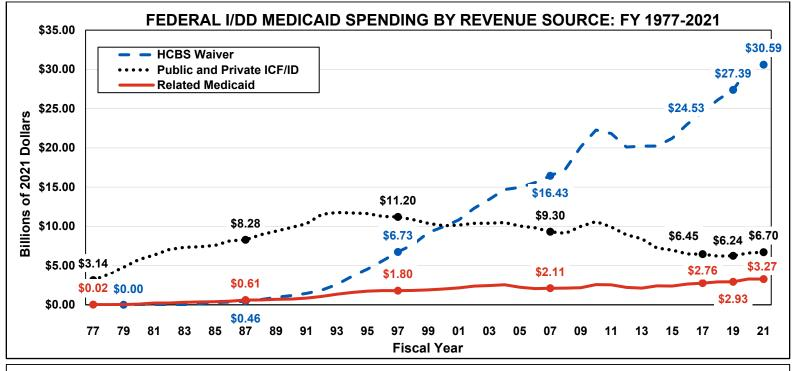


FISCAL EFFORT FOR I/DD SERVICES: FY 1977-2021

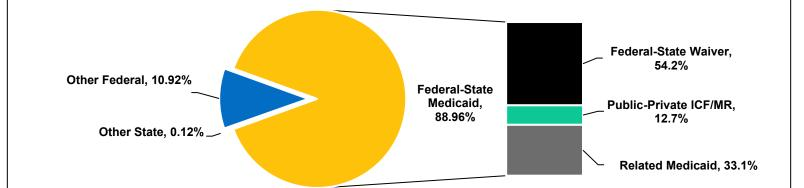


Source: Tanis, E.S., et al. (2023). The State of the States in Intellectual and Developmental Disabilities, Kansas University Center on Developmental Disabilities, The University of Kansas. stateofthestates.ku.edu

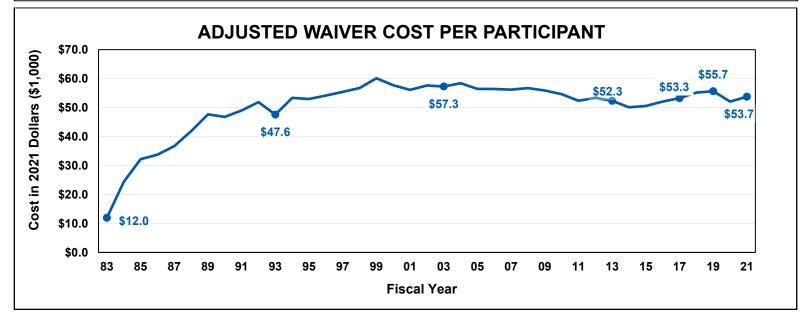
United States



TOTAL FEDERAL-STATE MEDICAID SPENDING AS 89% OF TOTAL I/DD SPENDING:

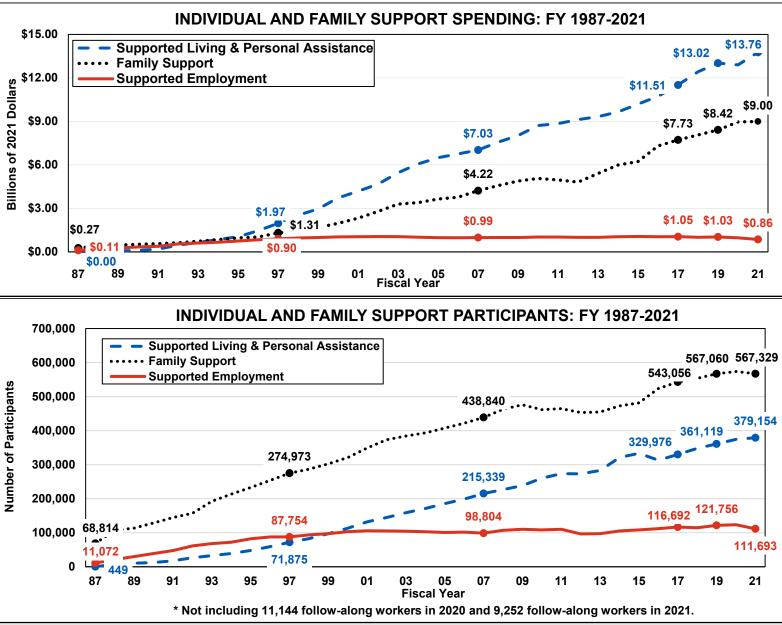


Total Spending: \$80.61 Billion

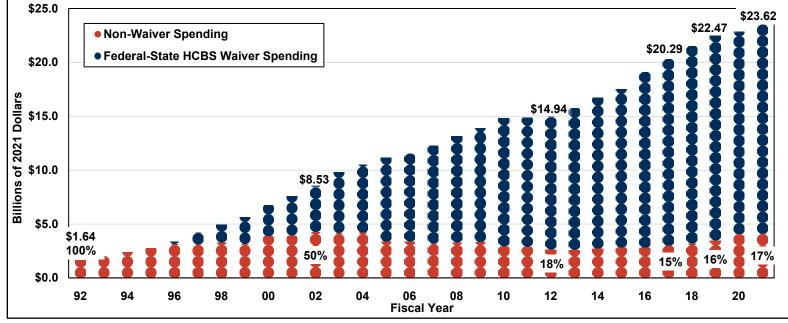


Source: Tanis, E.S., et al. (2023). The State of the States in Intellectual and Developmental Disabilities, Kansas University Center on Developmental Disabilities, The University of Kansas. <u>stateofthestates.ku.edu</u>



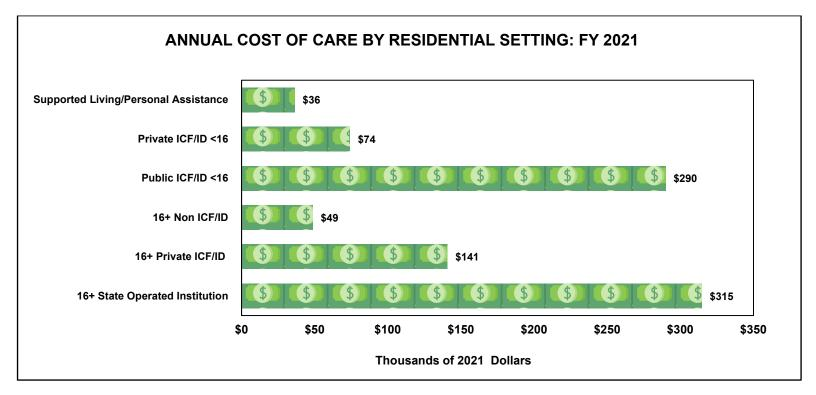


INDIVIDUAL AND FAMILY SUPPORT BY REVENUE SOURCE: FY 1992-2021

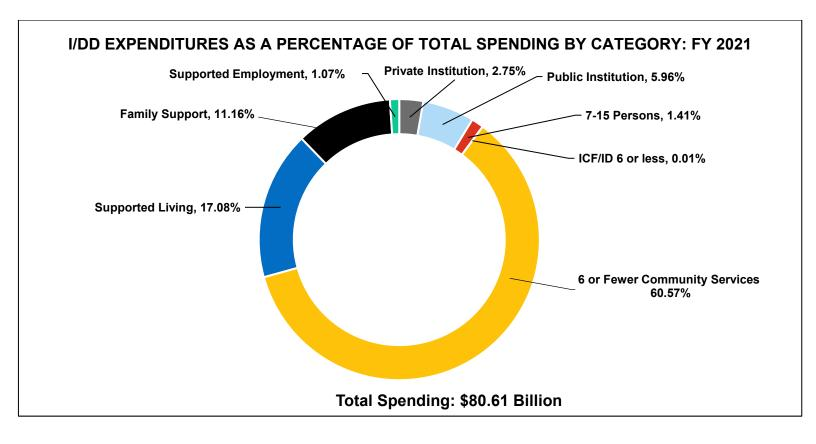


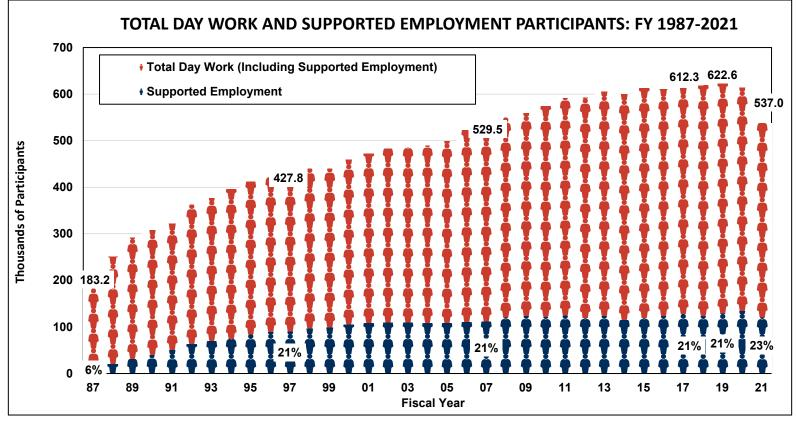
Source: Tanis, E.S., et al. (2023). The State of the States in Intellectual and Developmental Disabilities, Kansas University Center on Developmental Disabilities, The University of Kansas. <u>stateofthestates.ku.edu</u>

PERSONS SERVICED BY SETTING: FY 2011-2021											
	2011	2012	2013	2014	2015	2016	2017	2018	2019	2020	2021
TOTAL	613,810	621,361	622,718	663,068	672,794	664,491	681,755	700,598	713,354	717,780	722,670
16+ PERSONS	83,836	83,804	76,649	74,409	75,085	72,894	68,329	63,064	60,953	53,813	53,700
Nursing Facilities	31,248	33,418	29,486	29,755	30,595	32,246	29,698	26,931	26,023	19,715	20,767
State Institutions	29,325	26,908	24,392	22,709	20,854	19,580	18,428	17,215	16,566	15,941	15,281
Private ICF/ID	18,488	19,187	18,719	17,585	19,622	17,831	17,256	16,100	15,711	15,157	14,758
Other Residential	4,776	4,291	4,052	4,360	4,015	3,236	2,947	2,817	2,653	3,000	2,893
7-15 PERSONS	53,564	54,201	53,442	52,448	50,008	50,230	49,451	48,986	47,907	44,739	43,643
Public ICF/ID	1,392	1,363	1,337	1,308	1,265	1,354	1,308	1,291	1,241	1,228	1,196
Private ICF/ID	19,351	18,973	18,777	18,079	15,497	15,197	14,549	14,313	13,752	12,390	12,191
Other Residential	32,821	33,865	33,327	33,061	33,246	33,679	33,594	33,382	32,914	31,121	30,256
<u><6 PERSONS</u>	476,410	483,355	492,627	536,211	547,701	541,367	563,975	588,547	604,494	619,228	625,328
Public ICF/ID	194	211	238	252	266	342	334	296	284	249	230
Private ICF/ID	22,988	22,833	22,846	23,097	23,112	22,187	22,676	23,033	22,687	21,516	21,138
Supported Living	273,466	273,126	282,950	320,994	333,613	312,965	329,976	347,752	361,119	374,301	379,154
Other Residential	179,761	187,186	186,594	191,868	190,710	205,874	210,989	217,467	220,405	223,162	224,806

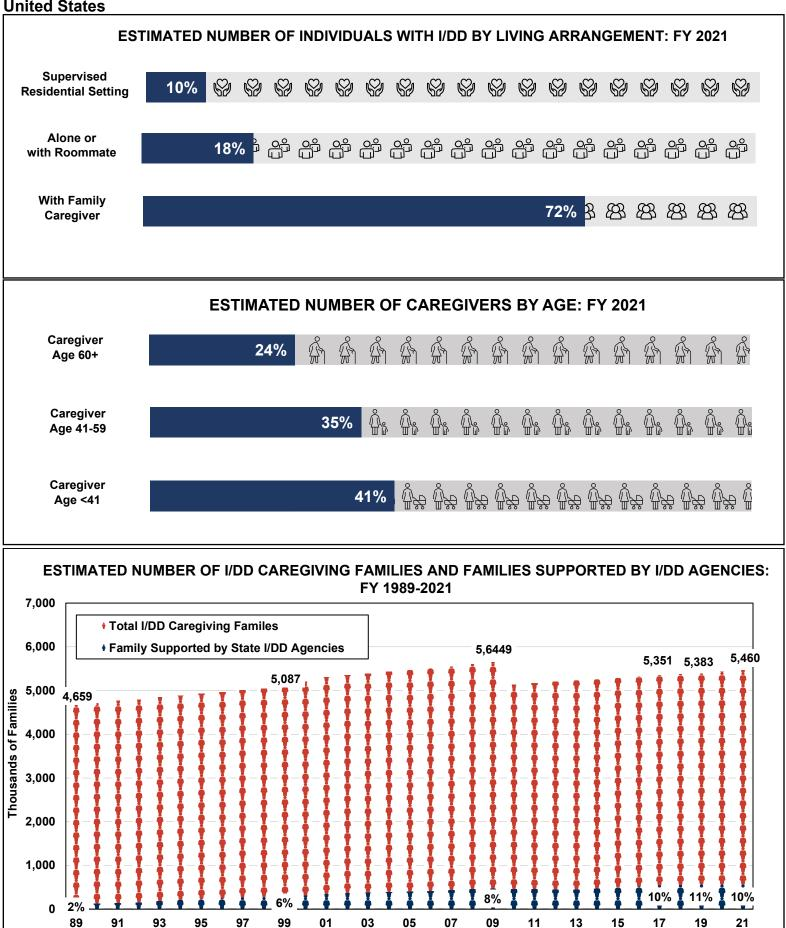


Source: Tanis, E.S., et al. (2023). The State of the States in Intellectual and Developmental Disabilities, Kansas University Center on Developmental Disabilities, The University of Kansas. <u>stateofthestates.ku.edu</u>





Source: Tanis, E.S., et al. (2023). The State of the States in Intellectual and Developmental Disabilities, Kansas University Center on Developmental Disabilities, The University of Kansas. <u>stateofthestates.ku.edu</u>



Source: Tanis, E.S., et al. (2023). The State of the States in Intellectual and Developmental Disabilities, Kansas University Center on Developmental Disabilities, The University of Kansas. stateofthestates.ku.edu

Fiscal Year